

- Clean crisp lines
- Totally maintenance-free
- Tons of available options
- Extremely affordable
- 5" Overhangs with vented soffit
- 6/12 roof pitch









Shown with optional extra man door



COTTAGE STYLE

SIGNATURE SERIES


• Similar to the cape, but with a lower 5/12 roof pitch



Shown with painted doors and white corners



Shown with optional 4'x8' porch and 11-lite glass in porch door



- 17" overhang
- 8' front wall
- 78" tall doors





DUTCH BARN

SIGNATURE SERIES

 Featuring a gambrel roof for lots of headroom and storage options





Mini barn with 4' walls



CLASSIC STYLE

SIGNATURE SERIES

- Steeper roof with 9/12 pitch
- 7½" overhang with vented soffit
- Distinctly elegant style



Shown with optional 11-lite glass in doors





Shown with optional transom window doors





Shown with optional 15-lite glass in doors

SUNROOM STYLE

- Featuring large 30"x54" windows
- Optional 15 lite glass doors or full glass sliding patio door



Optional hip roof or a-frame roof





Why not make your shed a garage?

Cape style with 9x7 garage door and a double door



Picture below is showing a 9x7 carriage style garage door with Stockton window grids



• Optional width 20', 24', 28'

Why not double your space?



24'x24' with two 9x7 garage doors


Featuring a 24'x30' with two 9x7 garage doors




NEW ENGLAND SERIES TRIM PACKAGE INCLUDES

- PVC metal trim
- Wide corners and door trim
- Wider overhangs and eaves
- Garden vents
- 10" barn hinges

Add the New England Series trim package to any size or style of shed for a stunning combination of style and class!





NEW ENGLAND SERIES



New England Quaker



New England Quaker shown with optional metal roof



ROOF OPTIONS

Reverse Gable Dormers

Make your shed stand out by adding a dormer. Dormers are available for most sizes and styles of sheds, and can be customized to meet your specific needs.





ROOF OPTIONS

Pent Roof Dormers



Shown with optional full glass doors



Shown with optional 9-lite doors

- Features a 12/12 roof pitch
- Available up to 14' wide



Shown with reverse gable

AVAILABLE OPTIONS INCLUDE BUT NOT LIMITED TO:

- Storage lofts
- Full 2nd floor with L shaped stairs or attic style pull-down stairs
- Taller walls for more 2nd floor space
- Dormer options shown on next page



Shown with two house dormers



Chalet Mini Pent Roof

8' long pent roof with a 6' transom window



Chalet XL Pent Roof

Standard 12' long pent roof



Chalet Reverse Gable

Shown with optional half-round vent



Chalet House Dormer

Shown with a 24"x36" window



Why not double your floor space and add a second floor?



OPTIONS INCLUDE BUT NOT LIMITED TO:

- 6"x6" square posts or 8" round columns
- 2' roof overhang on gable end
- Vinyl shake siding or vinyl board & batten siding.

12'x16' shown with bar and serving window with bar



Pool houses are available in all sizes and configurations








Optional board and batten siding. Weight bearing porch columns. Countertops can be built to any specifications and are available in black, white, brown or dark gray.

STUDIO

Great option for your home office or man cave, or a unique storage solution!





A-Frame Cabana



- Open air structures
- Available with or without screens



Optional metal roof and vinyl shake siding



Hip Roof Cabana





Evergrain decking • Lifetime warranty


Weight bearing PVC posts and rails, available in two colors, clay or white


OPTIONS

















9 Lite Glass Inserts in Door

WEATHER VANES





Horse Rooster

Weather vanes

WINDOWS



Small Window 18" x 27"



Large Window 24" x 36" Small Shutters Large Shutters



 $3\frac{1}{2}$ " Window Trim

LOFTS & SHELVES



VENTS



Half Round



Garden

All vents priced per pair

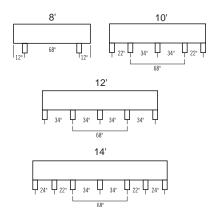
ROOF OPTIONS

Tar Paper | Roll Vent

SPECIFICATIONS

Our quality vinyl sided storage buildings are maintenance-free structures that will last for years. Each one is durable & soundly constructed using top grade materials.

RUNNER PLACEMENT



Foundation | 4x4 pressure-treated lumber

Floor Joists | pressure-treated 2x4s, 16" on center

Flooring | %" exterior grade or optional pressure-treated

Sidewall Studs | 2x4s, 16" on center; double plated top wall

Exterior Siding | 1/2" 4-ply plywood with vinyl siding

Rafters | 2x4s, 16" on center

Roof Sheathing | 1/2" 4-ply plywood

Roof | 30-year architectural shingles

Doors | Heavy-duty raised panel steel or fiberglass door, 24 gauge

Windows | Two windows with shutters included

